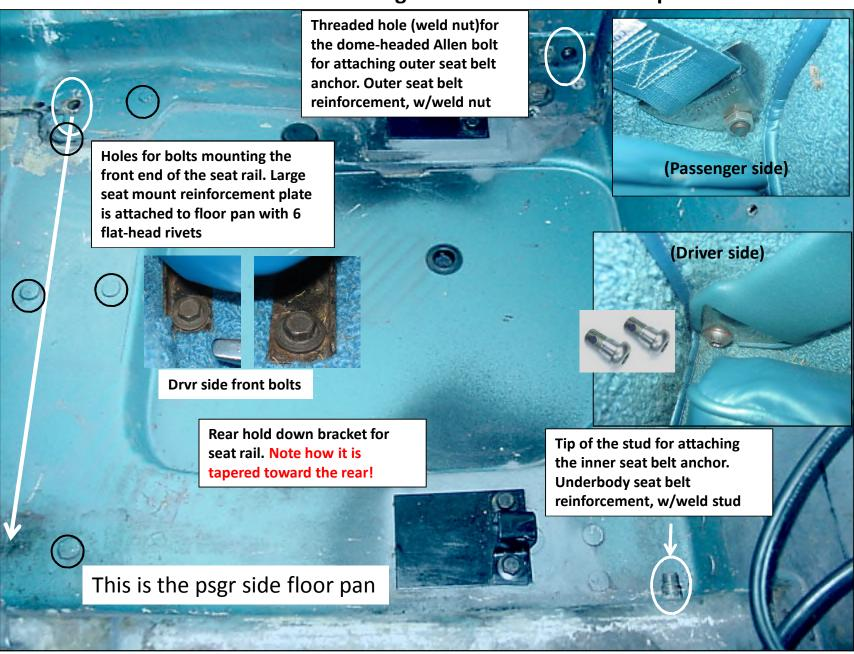
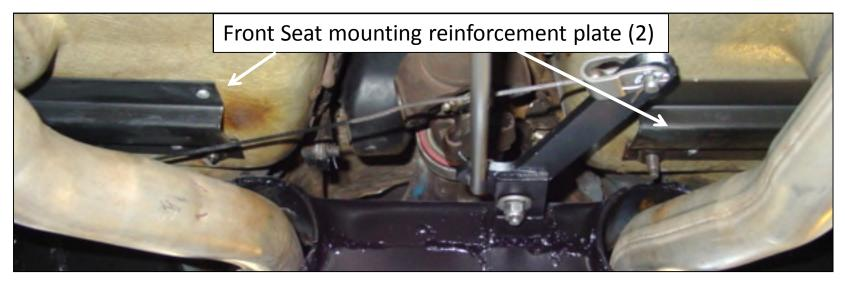


Seat and Seat Belt Mounting Hardware for a 1965 coupe

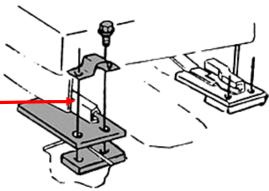







Passenger-side front seat mounting plate





See 65 Aim Sheet J4 below

The seat tracks just slide into these rear brackets. To remove the seats just remove the two front hold down bolts, raise the seat front slightly and pull the seat assembly forward. To get the best access to the front bolts, move your seat all the way back.






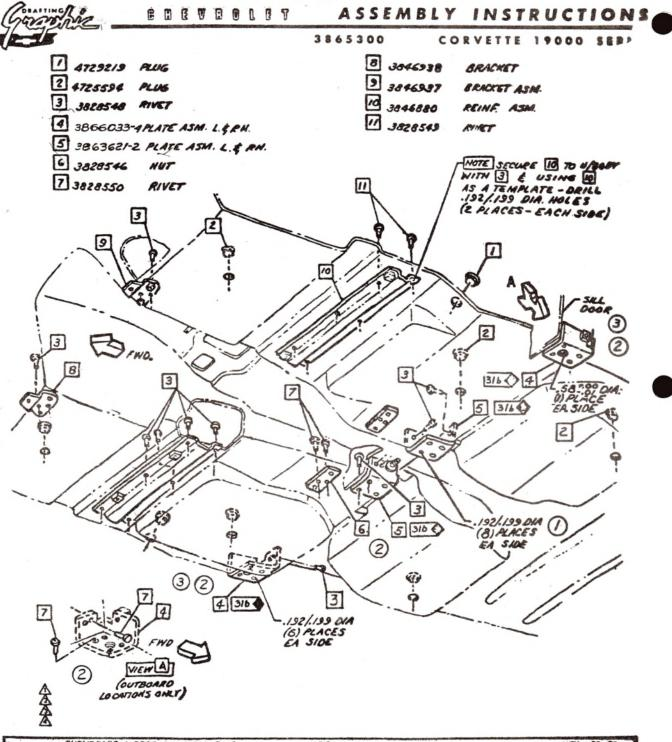


Driver-side front bolts

Seat-belt-anchor cables







CHEVROLET MOTOR DIVISION, GMC.	UPC	DATE SYM	PEVISION RECORD	ANTIN.	DO 65
UNDERBOOY - SEAT MOUNTING	BOLT	6.26-64 /	PLATE DWG. REVISED	=	741
ATTACHMENTS & SPLASH SHIELD BAKE	1 WELD	-	(4) PLACES	士	
19000		10-12-64 3	PLATE DWG. REVISED	- Camp	VII.
19000	A2	1	(2) PLACES	+	1-14
DWG 74 REF: 82.00 L- L-	22.	-		+	
DATE REL. 6-4	XI SHEET I		1	1	

E 101

FIRTROLET

ASSEMBLY INSTRUCTIONS

3865300

CORVETTE 19000 SERIES

3863372 SCREW ASM. WASHER

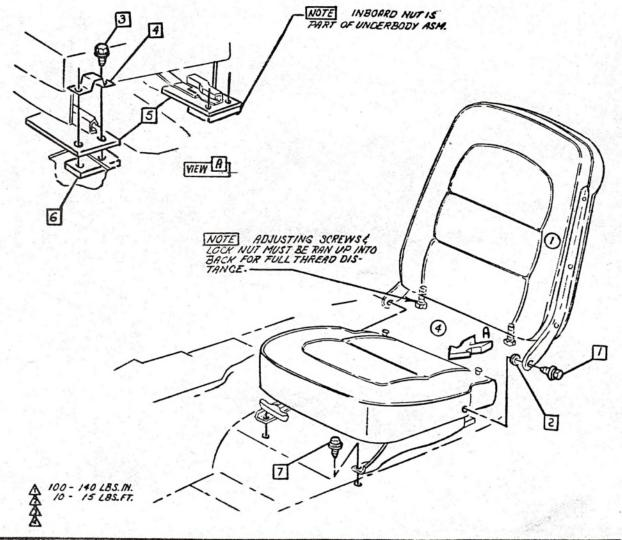
6 3828546 NUT

2384772

3 7 3847757

SCREW ASM.

3847758 SCREW ASM £ 3846885 BRACKET 3797491 PLATE



. CHEVROLET MOTOR DIVISION, GMC.	UPC	DATE S	THE PEVISION RECORD	AUTH.	DA	CK
SEAT ASSEMBLY & INSTALLATION	SEATS	5-13-64 1-5-54 2-11-63	1 DIM EN FEMORED E WAS 3419275 WASHER E 172M (T) ADDED	65584 /6089 6889s	BR JM	CI
19000 DWG FS1: 5-244/CrREF Prol. Jl. L- 70856 L-	J4	4-8-65	4 CEAF DRAWING REVISEO	16117	36	CI